
## Gather. Connect. Learn.



Connect Lounge Series






## Specifications

- Frame is constructed of CNC cut 3/4" plywood and solid wood, which is glued and stapled.
- Seat cushions are 2" thick, medium density foam, and all other areas are 1/2" thick medium density foam.
- Fabrics and materials meet the requirements of California Technical Bulletin (CALTB 117).
- Ganging hardware is a strong metal to metal connection that allows the user to click furniture pieces together, and lift to release. The catch fork can be swiveled under the unit and out of the way when not in use.
- Optional Power/Data units can be added to vertical surfaces, and feature 1 power outlet and 2 USB ports.
- Units come standard with 2" high solid maple legs with a tapered design and a black matte finish. Optional 2"high, lockable black casters can be substituted for the legs.

## **CONNECT LOUNGE**

Collaborative and common space environments are one of the fastest growing trends in media centers. The Connect Lounge series offers seating that can be combined, moved around, and easily reconfigured on the fly. There are endless configuration possibilities that are perfect for gathering areas or just a place to relax and enjoy a quiet moment.



page 2 page 3



CO-CW2929



CO-CB4918



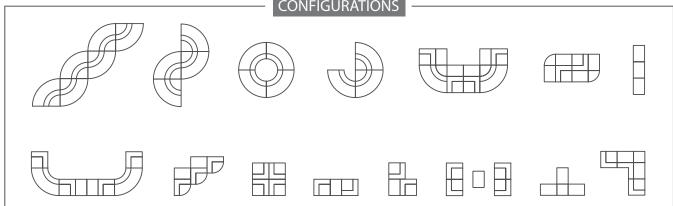
CO-PB2018





CO-SB2018

**CONFIGURATIONS** 



Connect Lounge				
Product #	Description	Overall Height	Width	Depth
CO-CW2929	Curved tall back section	29"	29"	29"
CO-CB4918	Large curved bench	18"	49"	49"
CO-PB2018	Pie shaped bench	18"	20"	20"
CO-LW2929	L-shaped tall back section	29"	29"	29"
CO-RB202918	Rectangular bench	18"	29"	20"
CO-SB2018	Square bench	18"	20"	20"



Dealer Information: 800-792-0253 Fax: 919-779-7403 Email: info@russwood.net 2009 Carr-Pur Drive | Raleigh, NC 27603 | www.russwood.net